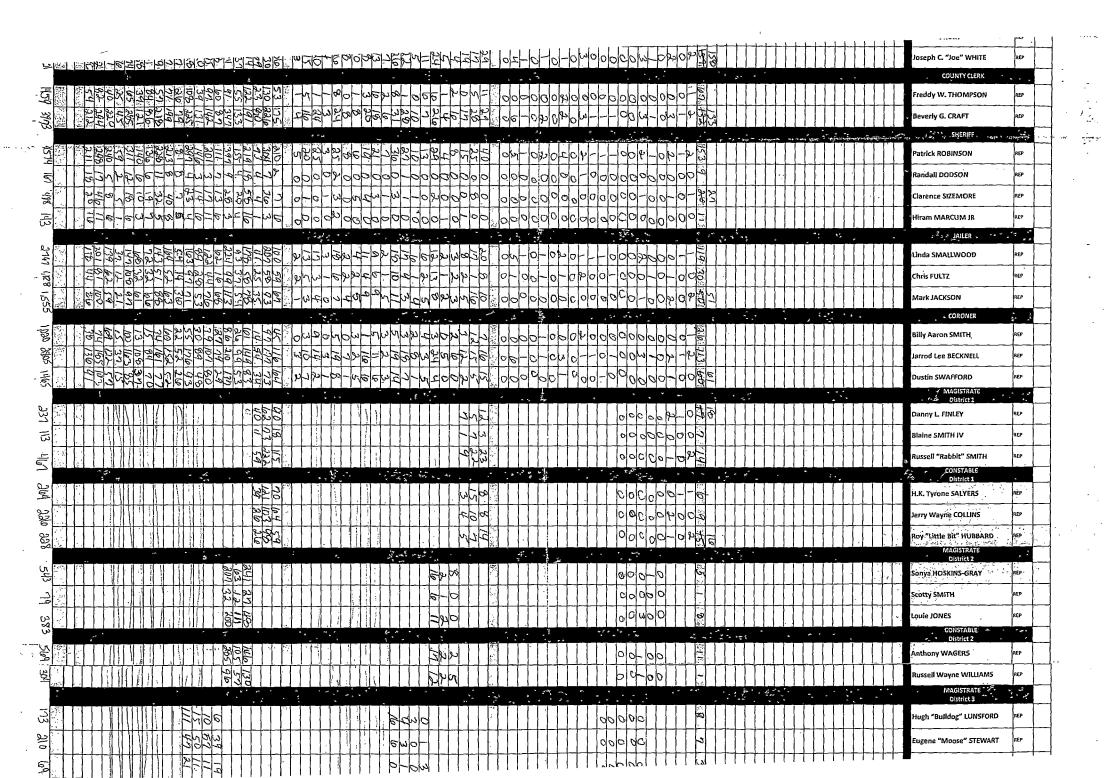
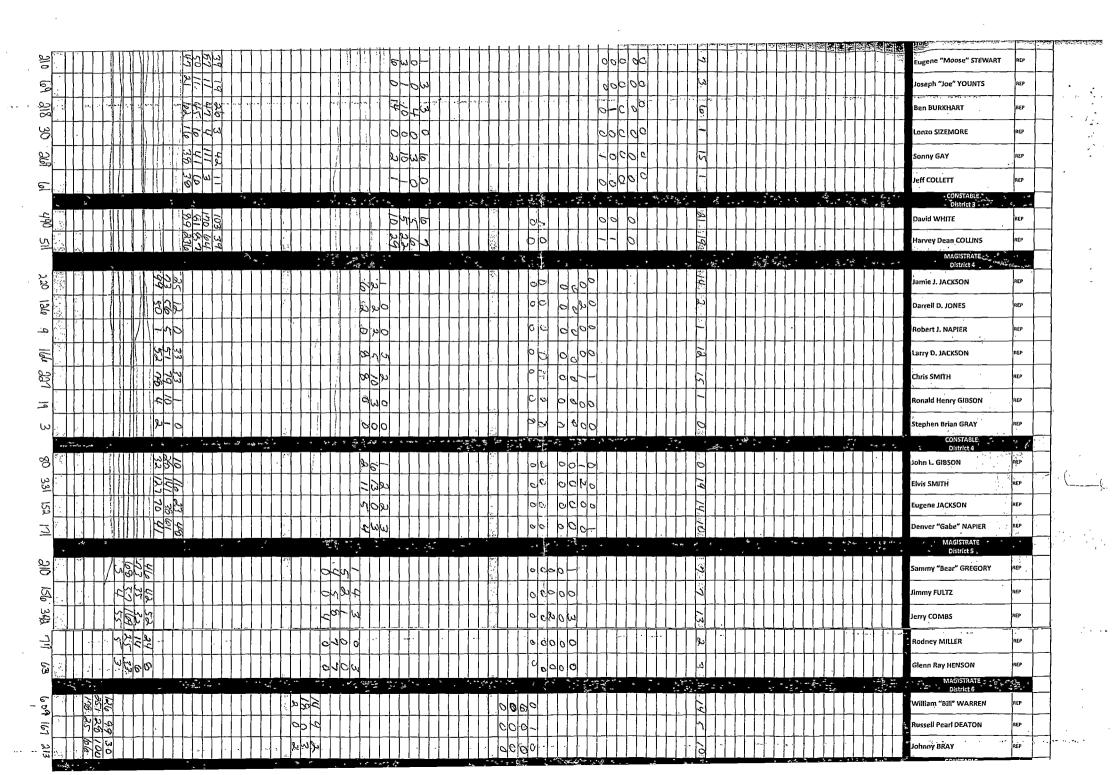
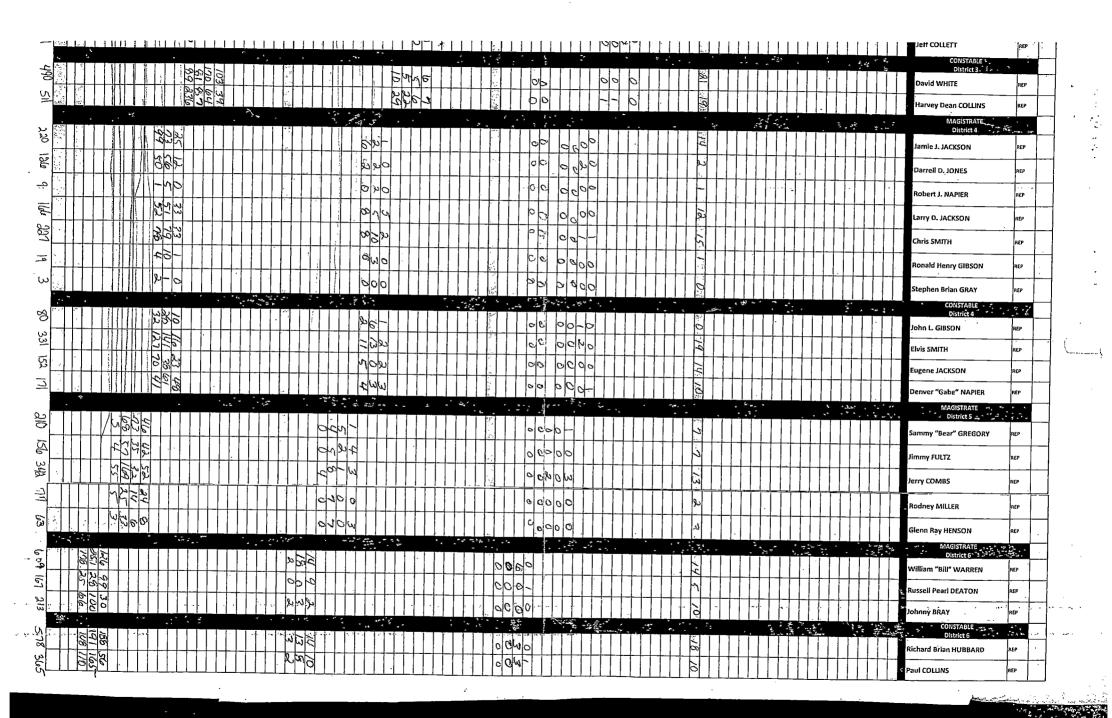

.







## Summary Results Report 2022 Clay County Primary Election May 17, 2022



OFFICIAL RESULTS

Clay County

# A101 Manchester

Statistics	TOTAL	Mail-in	Walk-in	Early Voting	Election Day
Registered Voters - Total	886				
Registered Voters - Republican Party	682				
Registered Voters - Democratic Party	178	e e e e e e e e e e e e e e e e e e e			
Ballots Cast - Total	302	0	3	45	254
Ballots Cast - Republican Party	272	0	3	40	229
Ballots Cast - Democratic Party	30	0	0	5	25
Voter Turnout - Total	34.09%	00000 0000 0000 000 000 0000 0000 0000 0000			
Voter Turnout - Republican Party	39.88%		wa- 4-19/		
Voter Turnout - Democratic Party	16.85%		***************************************	and the second s	*******************

#### **REP UNITED STATES SENATOR**

Vote For 1

	TOTAL	Mail-in	Walk-in	Early Voting	Election Day
John SCHIESS	13	0	0	0	13
Tami L. STAINFIELD	9	0	0	0	9
Arnold BLANKENSHIP	7	0	0	1	6
Valerie "Dr Val" FREDRICK	10	0	0	4	6
Paul V. HAMILTON	13	0	0	1	12
Rand PAUL	198	0	3	29	166

### **REP UNITED STATES REPRESENTATIVE IN CONGRESS**

Vote For 1

	TOTAL	Mail-in	Walk-in	Early Voting	Election Day
Harold "Hal" ROGERS	, 210	0	3	29	178
Jeannette ANDREWS	7	0	0	2	5
Brandon Russell MONHOLLEN	4	0	0	1	3
Gerardo SERRANO	33	0	0	4	29
Rich VAN DAM	7	0	0	1	6

### **REP COUNTY JUDGE / EXECUTIVE**

Vote For 1

	TOTAL	Mail-in	Walk-in	Early Voting	Election Day
Tommy HARMON	91	0	1	15	75
Joe L. ASHER	18	0	0	3	15
Johnny JOHNSON	64	0	1	7	56
Kevin JOHNSON	96	0	1	14	81

#### **REP COUNTY ATTORNEY**

	TOTAL	Mail-in	Walk-in	Early Voting	Election Day
Jenna CORUM	72	0	1	11 .	60
Joseph C. "Joe" WHITE	197	0	2	29	166

# A101 Manchester

REP COUNTY CLERK Vote For 1					
	TOTAL	Mail-in	Walk-in	Early Voting	Election Day
Freddy W. THOMPSON	65	0	1	11	53
Beverly G. CRAFT	206	0	2	29	175
REP SHERIFF Vote For 1					
	TOTAL	Mail-in	Walk-in	Early Voting	Election Day
Patrick ROBINSON	252		2	40	210
Randall DODSON	2	0	0	0	2
Clarence SIZEMORE	8	0	1	0	7
Hiram MARCUM JR	6	0	0	0	6
REP JAILER Vote For 1					
	TOTAL	Mail-in	Walk-in	Early Voting	Election Day
Linda SMALLWOOD	121	0	1	20	100
Chris FULTZ	67	0	0	8	59
Mark JACKSON	79	0	2	10	67
REP CORONER Vote For 1					
	TOTAL	Mail-in	Walk-in	Early Voting	Election Day
Billy Aaron SMITH	53	0	1	7	45 <sup>^</sup>
Jarrod Lee BECKNELL	134	0	2	16	116
Dustin SWAFFORD	79	0	0	15	64
REP MAGISTRATE District 1 Vote For 1					
	TOTAL	Mail-in	Walk-in	Early Voting	Election Day
Danny L. FINLEY	102	0	0	12	90
Blaine SMITH IV	21	0	0	3	18
Russell "Rabbit" SMITH	140	0	2	23	115
REP CONSTABLE District 1 Vote For 1					
	TOTAL	Mail-in	Walk-in	Early Voting	Election Day
H. K. Tyrone SALYERS	79	0	1	8	70
Jerry Wayne COLLINS	72	0	0	8	64
Roy "Little Bit" HUBBARD	75	0	2	14	59

# **A101 Manchester**

## **DEM UNITED STATES SENATOR**

	TOTAL	Mail-in	Walk-in	Early Voting	Election Day
Joshua Welsey BLANTON SR	5	0	0	1	4
Charles BOOKER	21	0	0	3	18
Ruth GAO	1	0	0	1	0
John MERRILL	2	0	0	0	2

## A106 Garrard

Statistics	TOTAL	Mail-in	Walk-in	Early Voting	Election Day
Registered Voters - Total	1,091				
Registered Voters - Republican Party	944				
Registered Voters - Democratic Party	125	anie anie anie anie anie anie anie anie			
Ballots Cast - Total	407	0	1	37	369
Ballots Cast - Republican Party	394	0	1	34	359
Ballots Cast - Democratic Party	13	0	0	3	10
Voter Turnout - Total	37.31%				
Voter Turnout - Republican Party	41.74%				
Voter Turnout - Democratic Party	10.40%			•••••	

### **REP UNITED STATES SENATOR**

Vote For 1

	TOTAL	Mail-in	Walk-in	Early Voting	Election Day
John SCHIESS .	8	0	1	0	7
Tami L. STAINFIELD	3	0	0	0	3
Arnold BLANKENSHIP	5	0	0	1	4
Valerie "Dr Val" FREDRICK	13	0	0	1	12
Paul V. HAMILTON	13	0	0	0	13
Rand PAUL	318	0	0	28	290

### **REP UNITED STATES REPRESENTATIVE IN CONGRESS**

Vote For 1

	TOTAL	Mail-in	Walk-in	Early Voting	Election Day
Harold "Hal" ROGERS	306	0	1	22	283
Jeannette ANDREWS	9	0	0	1	8
Brandon Russell MONHOLLEN	6	0	0	2	4
Gerardo SERRANO	42	0	0	7	35
Rìch VAN DAM	6	0	0	0	6

## **REP COUNTY JUDGE / EXECUTIVE**

Vote For 1

	TOTAL	Mail-in	Walk-in	Early Voting	Election Day
Tommy HARMON	222	0	1	11	210
Joe L. ASHER	44	0	0	5	39
Johnny JOHNSON	48	0	0	4	44
Kevin JOHNSON	78	0	0	12	66

## **REP COUNTY ATTORNEY**

/ote For 1

Vote 101 1	TOTAL	Mail-in	Walk-in	Early Voting	Election Day
Jenna CORUM	145	0	1	17	127
Joseph C. "Joe" WHITE	247	0 .	0	17	230

# A106 Garrard

REP COUNTY CLERK Vote For 1			_		
vote for t	TOTAL	Mail-in	Walk-in	Early	Election
Freddy W. THOMPSON	135	0	0	Voting 5	Day 130
Beverly G. CRAFT	255	0	1	28	226
REP SHERIFF Vote For 1					
	TOTAL	Mail-in	Walk-in	Early Voting	Election Day
Patrick ROBINSON	330	0	1	25	304 ´
Randall DODSON	7	0	0	0	7
Clarence SIZEMORE	44	0	0	8	36
Hiram MARCUM JR	3	0	0	0	3
REP JAILER Vote For 1					
	TOTAL	Mail-in	Walk-in	Early Voting	Election Day
Linda SMALLWOOD	225	0	1	17	207
Chris FULTZ	59	0	0	1	58
Mark JACKSON	109	0	0	16	93
REP CORONER Vote For 1					
	TOTAL	Mail-in	Walk-in	Early Voting	Election Day
Billy Aaron SMITH	109	0	0	12	97
Jarrod Lee BECKNELL	193	0	1	15	177
Dustin SWAFFORD	78	0	0	5	73
REP MAGISTRATE District 1 Vote For 1					
	TOTAL	Mail-in	Walk-in	Early Voting	Election Day
Danny L. FINLEY	68	0	1	5	62
Blaine SMITH IV	80	0	. 0	7	73
Russell "Rabbit" SMITH	244	0	0	22	222
REP CONSTABLE District 1 Vote For 1					
	TOTAL	Mail-in	Walk-in	Early Voting	Election Day
H. K. Tyrone SALYERS	137	0	1	15	121
Jerry Wayne COLLINS	113	0	0	10	103
Roy "Little Bit" HUBBARD	105	0	0	7	98

## A106 Garrard

## **DEM UNITED STATES SENATOR**

	TOTAL	Mail-in	Walk-in	Early Voting	Election Day
Joshua Welsey BLANTON SR	5	0	0	0	5
Charles BOOKER	7	0	0	3	4
Ruth GAO	1	0	0	0	1
John MERRILL	0	0	0	0	0

## **A107 East Manchester**

Statistics	TOTAL	Mail-in	Walk-in	Early Voting	Election Day
Registered Voters - Total	427				
Registered Voters - Republican Party	347				
Registered Voters - Democratic Party	65				
Ballots Cast - Total	130	0	3	18	109
Ballots Cast - Republican Party	123	0	3	17	103
Ballots Cast - Democratic Party	7	0	0	1	6
Voter Turnout - Total	30.44%				, , , , , , , , , , , , , , , , , , ,
Voter Turnout - Republican Party	35.45%				
Voter Turnout - Democratic Party	10.77%				

#### **REP UNITED STATES SENATOR**

Vote For 1

	TOTAL	Mail-in	Walk-in	Early Voting	Election Day
John SCHIESS	10	0	0	2	8
Tami L. STAINFIELD	4	0	0	1	3
Arnold BLANKENSHIP	3	0	0	2	1
Valerie "Dr Val" FREDRICK	4	0	0	1	3
Paul V. HAMILTON	10	0	0	1	9
Rand PAUL	83	0	2	7	74

### **REP UNITED STATES REPRESENTATIVE IN CONGRESS**

Vote For 1

	TOTAL	Mail-in	Walk-in	Early Voting	Election Day
Harold "Hal" ROGERS	94	0	2	12	80
Jeannette ANDREWS	7	0	0	1	6
Brandon Russell MONHOLLEN	4	0	0	1	3
Gerardo SERRANO	11	0	1	1	9
Rich VAN DAM	2	0	0	0	2

## **REP COUNTY JUDGE / EXECUTIVE**

Vote For 1

Vote i of i	TOTAL	Mail-in	Walk-in	Early Voting	Election Day
Tommy HARMON	47	0	2	4	41
Joe L. ASHER	12	0	0	2	10
Johnny JOHNSON	27	0	1	3	23
Kevin JOHNSON	36	0	0	7	29

## **REP COUNTY ATTORNEY**

vote For 1	TOTAL	Mail-in	Walk-in	Early Voting	Election Day
Jenna CORUM	37	0	1	3	33
Joseph C. "Joe" WHITE	85	0	2	14	69

## **A107 East Manchester**

REP COUNTY CLERK Vote For 1					
	TOTAL	Mail-in	Walk-in	Early Voting	Election Day
Freddy W. THOMPSON	23	0	0	0	23
Beverly G. CRAFT	100	0	3	17	80
REP SHERIFF					
Vote For 1	TOTAL	Mail-in	Walk-in	Early Voting	Election Day
Patrick ROBINSON	110	0	2	15	93
Randall DODSON	4	0	0	0	4
Clarence SIZEMORE	5	0	1	0	4
Hiram MARCUM JR	2	0	0	1	1
REP JAILER Vote For 1				- 1	EL .:
	TOTAL	Mail-in	Walk-in	Early Voting	Election Day
Linda SMALLWOOD	49	0	0	8	41
Chris FULTZ	28	0	1	2	25
Mark JACKSON	42	0	2	5	35
REP CORONER Vote For 1					
	TOTAL	Mail-in	Walk-in	Early Voting	Election Day
Billy Aaron SMITH	17	0	0	3	14
Jarrod Lee BECKNELL	68	0	2	12	54
Dustin SWAFFORD	37	0	1	2	34
REP MAGISTRATE District 1 Vote For 1					
	TOTAL	Mail-in	Walk-in	Early Voting	Election Day
Danny L. FINLEY	49	0	2	7	40
Blaine SMITH IV	5	0	0	1	4
Russell "Rabbit" SMITH	69	0	1	9	59
REP CONSTABLE District 1 Vote For 1					
	TOTAL	Mail-in	Walk-in	Early Voting	Election Day
H. K. Tyrone SALYERS	42	0	0	3	39
Jerry Wayne COLLINS	32	0	2	4	26
Roy "Little Bit" HUBBARD	32	0	1	5	26

## **A107 East Manchester**

## **DEM UNITED STATES SENATOR**

	TOTAL	Mail-in	Walk-in	Early Voting	Election Day
Joshua Welsey BLANTON SR	0 -	0	0	0	0
Charles BOOKER	4	0	0	0	4
Ruth GAO	1	0	0	1	0
John MERRILL	1	0	0	0	1

**B101 Big Creek** 

_					
Statistics	TOTAL	Mail-in	Walk-in	Early Voting	Election Day
Registered Voters - Total	978				
Registered Voters - Republican Party	851		*******************	and the second second second second second	alla la
Registered Voters - Democratic Party	98				
Ballots Cast - Total	346	0	0	8	338
Ballots Cast - Republican Party	329	0	0	8	321
Ballots Cast - Democratic Party	17	0	0	0	17
Voter Turnout - Total	35.38%				
Voter Turnout - Republican Party	38.66%				
Voter Turnout - Democratic Party	17.35%				

#### **REP UNITED STATES SENATOR**

Vote For 1

	TOTAL	Mail-in	Walk-in	Early Voting	Election Day
John SCHIESS	14	0	0	1	13
Tami L. STAINFIELD	13	0	0	0	13
Arnold BLANKENSHIP	10	0	0	0	10
Valerie "Dr Val" FREDRICK	6	0	0	. 0	6
Paul V. HAMILTON	15	0	0	2	13
Rand PAUL	244	0	0	5	239

## **REP UNITED STATES REPRESENTATIVE IN CONGRESS**

Vote For 1

	TOTAL	Mail-ìn	Walk-in	Early Voting	Election Day
Harold "Hal" ROGERS	250	0	0	7	243
Jeannette ANDREWS	14	0	0	1	13
Brandon Russell MONHOLLEN	19	0	0	0	19
Gerardo SERRANO	22	0	0	D	22
Rich VAN DAM	2	0	0	0	2

## **REP COUNTY JUDGE / EXECUTIVE**

Vote For 1

	TOTAL	Mail-in	Walk-in	Early Voting	Election Day
Tommy HARMON	151	0	0	3	148
Joe L. ASHER	38	0	0	0	38
Johnny JOHNSON	50	0	0	1	49
Kevin JOHNSON	80	0	0	4	76

#### **REP COUNTY ATTORNEY**

	TOTAL	Mail-in	Walk-in	Early Voting	Election Day
Jenna CORUM	106	0	0	4	102
Joseph C. "Joe" WHITE	218	0	0	4	214

# **B101 Big Creek**

REP COUNTY CLERK Vote For 1					
	TOTAL	Mail-in	Walk-in	Early Voting	Election Day
Freddy W. THOMPSON	124	0	0	2	122
Beverly G. CRAFT	197	0	0	6	191
REP SHERIFF Vote For 1					
	TOTAL	Mail-in	Walk-in	Early	Election
Patrick ROBINSON	227	0	0	Voting 8	Day 219
Randall DODSON	18	0	0	0	18
Clarence SIZEMORE	58	0	0	0	58
Hiram MARCUM JR	16	0	0	0	16
REP JAILER Vote For 1					
	TOTAL	Mail-in	Walk-in	Early Voting	Election Day
Linda SMALLWOOD	181	0	0	3	178
Chris FULTZ	60	0	0	2	58
Mark JACKSON	81	0	0	3	78
REP CORONER Vote For 1	TOTAL	Mail-in	Walk-in	Early	Election
Dilly Agran CMITU	63	0	0	Voting 2	Day 61
Billy Aaron SMITH  Jarrod Lee BECKNELL	155	0	0	6	149
Dustin SWAFFORD	83	0	0	0	83
REP MAGISTRATE District 2 Vote For 1	TOTAL	Mail-in	Walk-in	Early	Election
Partie HOCKING CRAV	240	0	0	Voting 8	Day
Sonya HOSKINS-GRAY Scotty SMITH	249 27	0	0	0	241 27
Louie JONES	48	0	0	0	48
REP CONSTABLE District 2 Vote For 1	**************************************		**************************************	angun da a a ang da kanana da ang d	
	TOTAL	Mail-in	Walk-in	Early Voting	Election Day
Anthony WAGERS	148	0	0	2	146
Russell Wayne WILLIAMS	135	0	0	5	130

# **B101 Big Creek**

## DEM UNITED STATES SENATOR

	TOTAL	Mail-in	Walk-in	Early Voting	Election Day
Joshua Welsey BLANTON SR	2	0	0	0	2
Charles BOOKER	8	0	0	0	8
Ruth GAO	0	0	0	0	0
John MERRILL	5	0	0	0	5

## **B103 Harts Branch**

Statistics	TOTAL	Mail-in		Early	Election
				Voting	Day
Registered Voters - Total	667				
Registered Voters - Republican Party	501				
Registered Voters - Democratic Party	147				
Ballots Cast - Total	211	0	1	6	204
Ballots Cast - Republican Party	195	0	1	5	189
Ballots Cast - Democratic Party	16	0	0	1	15
Voter Turnout - Total	31.63%				
Voter Turnout - Republican Party	38.92%	Control of the Control of the Control			
Voter Turnout - Democratic Party	10.88%		** *** *******************************	<del></del>	

## **REP UNITED STATES SENATOR**

Vote For 1

	TOTAL	Mail-in	Walk-in	Early Voting	Election Day
John SCHIESS	10	0	0	0	10
Tami L. STAINFIELD	7	0	1	0	6
Arnold BLANKENSHIP	6	0	0	0	6
Valerie "Dr Val" FREDRICK	3	0	0	0	3
Paul V. HAMILTON	8	0	0	2	6
Rand PAUL	133	0	0	2	131

### **REP UNITED STATES REPRESENTATIVE IN CONGRESS**

Vote For 1

	TOTAL	Mail-in	Walk-in	Early Voting	Election Day
Harold "Hal" ROGERS	146	0	0	4	142
Jeannette ANDREWS	7	0	0	0	7
Brandon Russell MONHOLLEN	5	0	1	0	4
Gerardo SERRANO	19	0	0	0	19
Rich VAN DAM	2	0	0	0	2

## **REP COUNTY JUDGE / EXECUTIVE**

Vote For 1

75.6767	TOTAL	Mail-in	Walk-in	Early Voting	Election Day
Tommy HARMON	68	0	<b>1</b>	1	66
Joe L. ASHER	14	0	0	0	14
Johnny JOHNSON	41	0	0	0	41
Kevin JOHNSON	65	0	0	4	61

### **REP COUNTY ATTORNEY**

	TOTAL	Mail-in	Walk-in	Early Voting	Election Day
Jenna CORUM	46	0	0	0	46
Joseph C. "Joe" WHITE	143	0	1	5	137

## **B103 Harts Branch**

REP COUNTY CLERK Vote For 1					
	TOTAL	Mail-in	Walk-in	Early Voting	Election Da
Freddy W. THOMPSON	56	0	0	1	55
Beverly G. CRAFT	138	0	1	4	133
REP SHERIFF Vote For 1					
	TOTAL	Mail-in	Walk-in	Early Voting	Election Da
Patrick ROBINSON	160	0	1	4	155
Randall DODSON	4	0	0	0	4
Clarence SIZEMORE	20	0	0	0	20
Hiram MARCUM JR	5	0	0	1	4
REP JAILER Vote For 1					
	TOTAL	Mail-in	Walk-in	Early Voting	Election Da
Linda SMALLWOOD	95	0	0	2	93
Chris FULTZ	39	0	1	1	37
Mark JACKSON	56	0	0	2	54
REP CORONER Vote For 1	TOTAL	Mail-in	Walk-in	Early	Electio
				Voting	Da
Billy Aaron SMITH	26	0	0	0	26
Jarrod Lee BECKNELL	105	0	1	5	99
Dustin SWAFFORD	53	0	0	0	53
REP MAGISTRATE District 2 Vote For 1					
	TOTAL	Mail-in	Walk-in	Early Voting	Electio Da
Sonya HOSKINS-GRAY	66	0	1	2	63
Scotty SMITH	13	0	0	1	12
Louie JONES	113	0	0	2	111
REP CONSTABLE District 2 Vote For 1					
	TOTAL	Mail-in	Walk-in	Early Voting	Electio Da
Anthony WAGERS	107	0	0	2	105
Russell Wayne WILLIAMS	59	0	0	2	57

# **B103 Harts Branch**

## **DEM UNITED STATES SENATOR**

	TOTAL	Mail-in	Walk-in	Early Voting	Election Day
Joshua Welsey BLANTON SR	3	0	0	1	2
Charles BOOKER	9	0	0	0	9
Ruth GAO	0	0	0	0	0
John MERRILL	4	0	0	0	4

## **B104 Greenbriar**

Statistics	TOTAL	Mail-in	Walk-in	Early Voting	Election Day
Registered Voters - Total	934				
Registered Voters - Republican Party	819				
Registered Voters - Democratic Party	86				
Ballots Cast - Total	489	0	4	34	451
Ballots Cast - Republican Party	480	0	3	33	444
Ballots Cast - Democratic Party	9	0	1	1	7
Voter Turnout - Total	52.36%				
Voter Turnout - Republican Party	58.61%	- Transport - Paragraphic - Transport - Paragraphic - January			
Voter Turnout - Democratic Party	10.47%				

### **REP UNITED STATES SENATOR**

Vote For 1

	TOTAL	Mail-in	Walk-in	Early Voting	Election Day
John SCHIESS	21	0	0	1	20
Tami L. STAINFIELD	11	0	0	0	11
Arnold BLANKENSHIP	5	0	0	2	3
Valerie "Dr Val" FREDRICK	20	0	0	2	18
Paul V. HAMILTON	17	0	0	1	16
Rand PAUL	381	0	3	24	354

### **REP UNITED STATES REPRESENTATIVE IN CONGRESS**

Vote For 1

	TOTAL	Mail-in	Walk-in	Early Voting	Election Day
Harold "Hal" ROGERS	355	0	3	24	328
Jeannette ANDREWS	20	0	0	0	20
Brandon Russell MONHOLLEN	12	0	0	1	11
Gerardo SERRANO	63	0	0	5	58
Rich VAN DAM	9	0	0	0	9

### **REP COUNTY JUDGE / EXECUTIVE**

Vote For 1

	TOTAL	Mail-in	Walk-in	Early Voting	Election Day
Tommy HARMON	163	0	0	17	146
Joe L. ASHER	45	0	0	2	43
Johnny JOHNSON	114	0	3	4	107
Kevin JOHNSON	153	0	0	10	143

### **REP COUNTY ATTORNEY**

VOIC 1 01 1	TOTAL	Mail-in	Walk-in	Early Voting	Election Day	
Jenna CORUM	125	0	0	9	116 <sup>´</sup>	
Joseph C. "Joe" WHITE	351	0	3	24	324	

# **B104 Greenbriar**

<del></del>					
REP COUNTY CLERK Vote For 1					
	TOTAL	Mail-in	Walk-in	Early Voting	Election
Freddy W. THOMPSON	97	0	0	voting 6	Day 91
Beverly G. CRAFT	376	0	3	26	347
REP SHERIFF Vote For 1					
	TOTAL	Mail-in	Walk-in	Early Voting	Election Day
Patrick ROBINSON	428	0	2	29	397
Randall DODSON	9	0	0	0	9
Clarence SIZEMORE	31	0	1	2	28
Hiram MARCUM JR	3	0	0	0	3
REP JAILER Vote For 1					
	TOTAL	Mail-ìn	Walk-in	Early Voting	Election Day
Linda SMALLWOOD	238	0	2	12	224
Chris FULTZ	112	0	0	13	99
Mark JACKSON	122	0	11	8	113
REP CORONER Vote For 1					
	TOTAL	Mail-in	Walk-in	Early Voting	Election Day
Billy Aaron SMITH	89	0	0	3	86
Jarrod Lee BECKNELL	237	0	3	24	210
Dustin SWAFFORD	141	0	0	4	137
REP MAGISTRATE District 2 Vote For 1					
	TOTAL	Mail-in	Walk-in	Early Voting	Election Day
Sonya HOSKINS-GRAY	223	0	0	16	207
Scotty SMITH	38	0	0	6	32
Louie JONES	214	0	3	11	200
REP CONSTABLE District 2 Vote For 1					
And and WAGEDO	TOTAL	Mail-in	Walk-in	Early Voting	Election Day
Anthony WAGERS	303	0	1	17	285
Russell Wayne WILLIAMS	109	0	1	12	96

# **B104 Greenbriar**

## **DEM UNITED STATES SENATOR**

	TOTAL	Mail-in	Walk-in	Early Voting	Election Day
Joshua Welsey BLANTON SR	0	0	0	0	0
Charles BOOKER	. 8	0	1	1	6
Ruth GAO	0	0	0	0	0
John MERRILL	0	0	0	0	0

## C101 Allen

Statistics	TOTAL	Mail-in	Walk-in	Early Voting	Election Day
Registered Voters - Total	372				
Registered Voters - Republican Party	312				
Registered Voters - Democratic Party	41				
Ballots Cast - Total	163	0	0	13	150
Ballots Cast - Republican Party	160	0	0	13	147
Ballots Cast - Democratic Party	3	0	0	0	3
Voter Turnout - Total	43.82%				
Voter Turnout - Republican Party	51.28%			**************************************	AND PROPERTY OF THE SECTION AND THE SECTION ASSESSMENT
Voter Turnout - Democratic Party	7.32%			0 ** 1 000 00°	

## **REP UNITED STATES SENATOR**

Vote For 1

	TOTAL	Mail-in	Walk-in	Early Voting	Election Day
John SCHIESS	2	0	0	0	2
Tami L. STAINFIELD	4	0	0	0	4
Arnold BLANKENSHIP	3	0	0	1	2
Valerie "Dr Val" FREDRICK	6	0	0	0	6
Paul V. HAMILTON	4	0	0	0	4
Rand PAUL	105	0	0	7	98

### **REP UNITED STATES REPRESENTATIVE IN CONGRESS**

Vote For 1

	TOTAL	Mail-in	Walk-in	Early Voting	Election Day
Harold "Hal" ROGERS	129	0	0	12	117
Jeannette ANDREWS	3	0	0	0	3
Brandon Russell MONHOLLEN	1	0	0	0	1
Gerardo SERRANO	7	0	0	0	7
Rich VAN DAM	4	0	0	0	4

#### **REP COUNTY JUDGE / EXECUTIVE**

Vote For 1

	TOTAL	Mail-in	Walk-in	Early Voting	Election Day
Tommy HARMON	47	0	0	1	46
Joe L. ASHER	58	0	0	9	49
Johnny JOHNSON	30	0	0	3	27
Kevin JOHNSON	24	0	0	0	24

## **REP COUNTY ATTORNEY**

Vote For F	TOTAL	Mail-in	Walk-in	Early Voting	Election Day
Jenna CORUM	80	0	0	2	78
Joseph C. "Joe" WHITE	79	0	0	11	68

# C101 Allen

REP COUNTY CLERK Vote For 1					
	TOTAL	Mail-in	Walk-in	Early Voting	Election Day
Freddy W. THOMPSON	66	0	0	6	60
Beverly G. CRAFT	94	0	0	7	87
REP SHERIFF Vote For 1					
	TOTAL	Mail-in	Walk-in	Early Voting	Election Day
Patrick ROBINSON	124	0	0	13	111
Randall DODSON	7	0	0	0	7
Clarence SIZEMORE	13	0	0	0	13
Hiram MARCUM JR	6	0	0	0	6
REP JAILER Vote For 1					
	TOTAL	Mail-in	Walk-in	Early Voting	Election Day
Linda SMALLWOOD	68	0	0	6	62
Chris FULTZ	18	0	0	2	16
Mark JACKSON	73	0	0	5	68
REP CORONER Vote For 1	TOTAL	Mail-in	Walk-in	Early	Election
Billy Aaron SMITH	31	0	0	Voting 4	Day 27
Jarrod Lee BECKNELL	82	0	0	3	79
Dustin SWAFFORD	34	0	0	5	29
REP MAGISTRATE District 3 Vote For 1					and the second s
	TOTAL	Mail-in	Walk-in	Early Voting	Election Day
Hugh "Bulldog" LUNSFORD	6	0	0	0	6
Eugene "Moose" STEWART	40	0	0	1	39
Joseph "Joe" YOUNTS	22	0	0	3	19
Ben BURKHART	29	0	0	3	26
Lonzo SIZEMORE	3	0	0	0	3
Sonny GAY	48	0	0	6	42
Jeff COLLETT	11	0	0	0	11
REP CONSTABLE District 3 Vote For 1					
David WUITE	TOTAL	Mail-in	Walk-in	Early Voting	Election Day
David WHITE	109	0	0	6	103
Harvey Dean COLLINS	46	0	0	7	39

# C101 Allen

## **DEM UNITED STATES SENATOR**

	TOTAL	Mail-in	Walk-in	Early Voting	Election Day
Joshua Welsey BLANTON SR	1	0	0	0	1
Charles BOOKER	1	0	0	0	1
Ruth GAO	1	0	0	0	1
John MERRILL	0	0	0	0	0

# C102 Oneida

Statistics	TOTAL	Mail-in	Walk-in	Early Voting	Election Day
Registered Voters - Total	596				
Registered Voters - Republican Party	520			***************************************	
Registered Voters - Democratic Party	49			17.77°	
Ballots Cast - Total	260	0	0	11	249
Ballots Cast - Republican Party	256	0	0	11	245
Ballots Cast - Democratic Party	4	0	0	0	4
Voter Turnout - Total	43.62%				
Voter Turnout - Republican Party	49.23%		,		
Voter Turnout - Democratic Party	8.16%	***************************************			

#### **REP UNITED STATES SENATOR**

Vote For 1

	TOTAL	Mail-in	Walk-in	Early Voting	Election Day
John SCHIESS	8	0	0	1	7
Tami L. STAINFIELD	9	0	0	1	8
Arnold BLANKENSHIP	2	0	0	0	2
Valerie "Dr Val" FREDRICK	3	0	0	0	3
Paul V. HAMILTON	10	0	0	0	10
Rand PAUL	201	0	0	6	195

## REP UNITED STATES REPRESENTATIVE IN CONGRESS

Vote For 1

	TOTAL	Mail-in	Walk-in	Early Voting	Election Day
Harold "Hal" ROGERS	190	0		7	183
Jeannette ANDREWS	7	0	0	0	7
Brandon Russell MONHOLLEN	6	0	0	0	6
Gerardo SERRANO	21	0	0	1	20
Rich VAN DAM	13	0	0	0	13

## **REP COUNTY JUDGE / EXECUTIVE**

Vote For 1

	TOTAL	Mail-in	Walk-in	Early Voting	Election Day
Tommy HARMON	123	0	0	5	118
Joe L. ASHER	63	0	0	5	58
Johnny JOHNSON	24	0	0	1	23
Kevin JOHNSON	36	0	0	0	36

### **REP COUNTY ATTORNEY**

	TOTAL	Mail-in	Walk-in	Early Voting	Election Day
Jenna CORUM	71	0	0	6	65
Joseph C. "Joe" WHITE	180	0	0	5	175

# C102 Oneida

REP COUNTY CLERK	_				
Vote For 1	TOTAL	Mail-in	Walk-in	Early	Election
				Voting	Day
Freddy W. THOMPSON	97	0	0	0	97
Beverly G. CRAFT	152	0	0	10	142
REP SHERIFF Vote For 1					
	TOTAL	Mail-in	Walk-in	Early Voting	Election Day
Patrick ROBINSON	211	0	0	10	201
Randall DODSON	3	0	0	0	3
Clarence SIZEMORE	18	0	0	1	17
Hiram MARCUM JR	11	0	0	0	11
REP JAILER Vote For 1	TOTAL	Mail-in	Walk-in	Early	Election
	TOTAL	771011 111	Walk III	Voting	Day
Linda SMALLWOOD	128	0	0	6	122
Chris FULTZ	45	0	0	1	44
Mark JACKSON	80	0	0	4	76
REP CORONER Vote For 1	TOTAL	Mail-in	Walk-in	Early	Election
Billy Aaron SMITH	41	0	0	Voting 2	Day 39
Jarrod Lee BECKNELL	115	0	0	8	107
Dustin SWAFFORD	81	0	0	1	80
REP MAGISTRATE District 3 Vote For 1					COMPANIENCE CONTRACTOR CONTRACTOR
	TOTAL	Mail-in	Walk-in	Early Voting	Election Day
Hugh "Bulldog" LUNSFORD	13 57	0	0	3	10
Eugene "Moose" STEWART Joseph "Joe" YOUNTS	**	0	0	0	57
Ben BURKHART	11 51	0	0	0	11
**************************************	4		0	4	47
Lonzo SIZEMORE	***************************************	0	THE RESERVE OF THE PARTY OF THE	0	4
Sonny GAY Jeff COLLETT	114 3	0	0	<u>3</u> 0	111
REP CONSTABLE District 3 Vote For 1					3
David WUITE	TOTAL	Mail-in o	Walk-in	Early Voting	Election Day
David WHITE	175 70	0	0	5	170
Harvey Dean COLLINS	70	00	0	6	64

# C102 Oneida

## **DEM UNITED STATES SENATOR**

	TOTAL	Mail-in	Walk-in	Early Voting	Election Day
Joshua Welsey BLANTON SR	1	0	0	0	1
Charles BOOKER	2	0	0	0	2
Ruth GAO	0	0	0	0	0
John MERRILL	1	0	0	0	1

## C103 South Fork

Statistics	TOTAL	Mail-in	Walk-in	Early Voting	Election Day
Registered Voters - Total	566				
Registered Voters - Republican Party	488				
Registered Voters - Democratic Party	60				
Ballots Cast - Total	208	0	1	29	178
Ballots Cast - Republican Party	204	0	1	29	174
Ballots Cast - Democratic Party	4	0	0	0	4
Voter Turnout - Total	36.75%				
Voter Turnout - Republican Party	41.80%				
Voter Turnout - Democratic Party	6.67%				

### **REP UNITED STATES SENATOR**

Vote For 1

	TOTAL	Mail-in	Walk-in	Early Voting	Election Day
John SCHIESS	7	0	0	1	6
Tami L. STAINFIELD	1	0	0	0	1
Arnold BLANKENSHIP	3	0	0	0	3
Valerie "Dr Val" FREDRICK	6	0	0	1	5
Paul V. HAMILTON	9	0	0	2	7
Rand PAUL	156	0	0	25	131

## **REP UNITED STATES REPRESENTATIVE IN CONGRESS**

Vote For 1

	TOTAL	Mail-in	Walk-in	Early Voting	Election Day
Harold "Hal" ROGERS	154	0	0	26	128
Jeannette ANDREWS	12	0	0	1 .	11
Brandon Russell MONHOLLEN	2	0	0	0	2
Gerardo SERRANO	22	0	0	2	20
Rich VAN DAM	3	0	0	0	3

### **REP COUNTY JUDGE / EXECUTIVE**

Vote For 1

	TOTAL	Mail-in	Walk-in	Early Voting	Election Day
Tommy HARMON	55	0	0	6	49
Joe L. ASHER	52	0	0	5	47
Johnny JOHNSON	50	0	0	9	41
Kevin JOHNSON	43	0	1	9	33

## **REP COUNTY ATTORNEY**

vote roi i	TOTAL.	Mail-in	Walk-in	Early Voting	Election Day
Jenna CORUM	61	0	1	7	53
Joseph C. "Joe" WHITE	142	0	0	22	120

# C103 South Fork

REP COUNTY CLERK Vote For 1					
	TOTAL	Mail-in	Walk-in	Early Voting	Election
Freddy W. THOMPSON	40	0	0	volling 1	Day 39
Beverly G. CRAFT	160	0	1	28	131
REP SHERIFF Vote For 1					
	TOTAL	Mail-in	Walk-in	Early Voting	Election Day
Patrick ROBINSON	174	0	1	27	146
Randall DODSON	4	0	0	1	3
Clarence SIZEMORE	15	0	0	1	14
Hiram MARCUM JR	6	0	0	0	6
<b>REP JAILER</b> Vote For 1					
	TOTAL	Mail-in	Walk-in	Early Voting	Election Day
Linda SMALLWOOD	106	0	0	17	89
Chris FULTZ	38	0	1	9	28
Mark JACKSON	56	0	0	3	53
REP CORONER Vote For 1	TOTAL	Mail-in	Walk-in	Early	Election
Rilly Agran SMITH	33	0	0	Voting	Day
Billy Aaron SMITH		0	0 1	10	30
Jarrod Lee BECKNELL Dustin SWAFFORD	108 55	0	0	18 7	89 48
REP MAGISTRATE District 3 Vote For 1		U	<u>U</u>		40
vote i di i	TOTAL	Mail-in	Walk-in	Early Voting	Election Day
Hugh "Bulldog" LUNSFORD	19	0	0	4	15
Eugene "Moose" STEWART	53	0	0	3	50
Joseph "Joe" YOUNTS	12	0	0	1	11
Ben BURKHART	56	0	1	10	45
Lonzo SIZEMORE	6	0	0	0	6
Sonny GAY	51	0	0	10	41
Jeff COLLETT	7	0	0	1	6
REP CONSTABLE District 3 Vote For 1					
D. HWITT	TOTAL	Mail-in	Walk-in	Early Voting	Election Day
David WHITE	86	0	0	5	81
Harvey Dean COLLINS	110	0	1	22	87

# C103 South Fork

### **DEM UNITED STATES SENATOR**

	TOTAL	Mail-in	Walk-in	Early Voting	Election Day
Joshua Welsey BLANTON SR	0	0	0	0	0
Charles BOOKER	2	0	0	0	2
Ruth GAO	1	0	0	0	1
John MERRILL	0	0	0	0	0

## C104 Pin Hook

Statistics	TOTAL	Mail-in	Walk-in	Early Voting	Election Day
Registered Voters - Total	875				
Registered Voters - Republican Party	757				
Registered Voters - Democratic Party	87	man and a man a man and a man a ma			
Ballots Cast - Total	380	0	1	39	340
Ballots Cast - Republican Party	374	0	1	39	334
Ballots Cast - Democratic Party	6	0	0	0	6
Voter Turnout - Total	43.43%				
Voter Turnout - Republican Party	49.41%			and the second of the second	
Voter Turnout - Democratic Party	6.90%				

## **REP UNITED STATES SENATOR**

Vote For 1

	TOTAL	Mail-in	Walk-in	Early Voting	Election Day
John SCHIESS	11	0	0	2	9
Tami L. STAINFIELD	4	0	0	1	3
Arnold BLANKENSHIP	10	0	0	1	9
Valerie "Dr Val" FREDRICK	16	0	0	3	13
Paul V. HAMILTON	19	0	0	2	17
Rand PAUL	291	0	1	28	262

## **REP UNITED STATES REPRESENTATIVE IN CONGRESS**

Vote For 1

	TOTAL	Mail-in	Walk-in	Early Voting	Election Day
Harold "Hal" ROGERS	274	0	1	36	237
Jeannette ANDREWS	17	_ 0	0	0	17
Brandon Russell MONHOLLEN	8	0_	0	0	8
Gerardo SERRANO	49	0	0	1	48
Rich VAN DAM	5	0	0	1	4

### **REP COUNTY JUDGE / EXECUTIVE**

Vote For 1

	TOTAL	Mail-in	Walk-in	Early Voting	Election Day
Tommy HARMON	125	0	1	12	112
Joe L. ASHER	21	0	0	2	19
Johnny JOHNSON	104	0	0	14	90
Kevin JOHNSON	121	0	0	11	110

## **REP COUNTY ATTORNEY**

voterori	TOTAL	Mail-in	Walk-in	Early Voting	Election Day
Jenna CORUM	119	0	1	13	105
Joseph C. "Joe" WHITE	254	0	0	26	228

## C104 Pin Hook

	-		<del>_</del>		
REP COUNTY CLERK Vote For 1					
	TOTAL	Mail-in	Walk-in	Early Voting	Election Day
Freddy W. THOMPSON	116	0	0	8	108
Beverly G. CRAFT	257	0	1	31	225
REP SHERIFF					
Vote For 1	TOTAL	Mail-in	Walk-in	Early	Election
	TOTAL	Man-III	waik-iii	Voting	Day
Patrick ROBINSON	334	0	1	36	297
Randall DODSON	4	0	0	0	4
Clarence SIZEMORE	26	0	0	3	23
Hiram MARCUM JR	4	0	0	0	4
REP JAILER Vote For 1					
vacer of v	TOTAL	Mail-in	Walk-in	Early Voting	Election Day
Linda SMALLWOOD	182	0	1	18	163
Chris FULTZ	107	0	0	10	97
Mark JACKSON	82	0	0	11	71
REP CORONER					
Vote For 1					
	TOTAL	Mail-in	Walk-in	Early Voting	Election Day
Billy Aaron SMITH	60	0	0	5	5 <u>5</u>
Jarrod Lee BECKNELL	195	0	0	19	176
Dustin SWAFFORD	108	0	1	14	93
REP MAGISTRATE District 3					
Vote For 1	TOTAL	Mail-in	Walk-in	Early Voting	Election Day
Hugh "Bulldog" LUNSFORD	127	0	0	16	<u>111</u> ´
Eugene "Moose" STEWART	53	. 0	0	6	47
Joseph "Joe" YOUNTS	21	0	0	0	21
Ben BURKHART	76	0	0	14	62
Lonzo SIZEMORE	16	0	0	0	16
Sonny GAY	41	0	1	2	38
Jeff COLLETT	39	0	0	1	38
REP CONSTABLE District 3 Vote For 1					
33.01011	TOTAL	Mail-in	Walk-in	Early Voting	Election Day
David WHITE	99	0	0	10	89
Harvey Dean COLLINS	266	0	1	29	236

# C104 Pin Hook

## DEM UNITED STATES SENATOR

	TOTAL	Mail-in	Walk-in	Early Voting	Election Day
Joshua Welsey BLANTON SR	1	0	0	0	1
Charles BOOKER	5	0	0	Ω	5
Ruth GAO	0	0	0	0	0
John MERRILL	0	0	Ω	Λ	n

## **D102 Flat Creek**

Statistics	TOTAL	Mail-in	Walk-in	Early Voting	Election Day
Registered Voters - Total	395				
Registered Voters - Republican Party	309				
Registered Voters - Democratic Party	58		,		
Ballots Cast - Total	124	0	1	8	115
Ballots Cast - Republican Party	115	0	1	8	106
Ballots Cast - Democratic Party	9	0	0	0	9
Voter Turnout - Total	31.39%		A. (		
Voter Turnout - Republican Party	37.22%				
Voter Turnout - Democratic Party	15.52%				

### **REP UNITED STATES SENATOR**

Vote For 1

	TOTAL	Mail-in	Walk-in	Early Voting	Election Day
John SCHIESS	3	0	0	1	2
Tami L. STAINFIELD	3	0	0	0	3
Arnold BLANKENSHIP	8	0	1	0	7
Valerie "Dr Val" FREDRICK	3	0	0	0	3
Paul V. HAMILTON	3	0	0	0	3
Rand PAUL	89	0	0	5	84

## **REP UNITED STATES REPRESENTATIVE IN CONGRESS**

Vote For 1

	TOTAL	Mail-in	Walk-in	Early Voting	Election Day
Harold "Hal" ROGERS	93	0	0	5	88
Jeannette ANDREWS	4	0	0	0	4
Brandon Russell MONHOLLEN	2	0	0	1	1
Gerardo SERRANO	7	0	0	2	5
Rich VAN DAM	6	0	1	0	5

## **REP COUNTY JUDGE / EXECUTIVE**

Vote For 1

	TOTAL	Mail-in	Walk-in	Early Voting	Election Day
Tommy HARMON	66	0	1	4	61
Joe L. ASHER	16	0	0	0	16
Johnny JOHNSON	13	0	0	1	12
Kevin JOHNSON	18	0	0	3	15

## **REP COUNTY ATTORNEY**

vote For 1	TOTAL	Mail-in	Walk-in	Early Voting	Election Day
Jenna CORUM	69	0	1	1	67
Joseph C. "Joe" WHITE	44	0	0	7	37

# **D102 Flat Creek**

REP COUNTY CLERK Vote For 1					
	TOTAL	Mail-in	Walk-in	Early Voting	Election
Freddy W. THOMPSON	28	0	0	voling 2	Day 26
Beverly G. CRAFT	86	0	1	6	79
REP SHERIFF Vote For 1					
	TOTAL	Mail-in	Walk-in	Early Voting	Election Day
Patrick ROBINSON	89	.0.	1	7	81
Randall DODSON	8	0	0	0	8
Clarence SIZEMORE	8	0	0	1	7
Hiram MARCUM JR	5	0	0	0	5
REP JAILER Vote For 1					
	TOTAL	Mail-in	Walk-in	Early Voting	Election Dav
Linda SMALLWOOD	57	0	1	2	54
Chris FULTZ	15	0	0	1	14
Mark JACKSON	41	0	0	5	36
REP CORONER Vote For 1					
DVI A . OMITH	TOTAL	Mail-in	Walk-in	Early Voting	Election Day
Billy Aaron SMITH	25	0	0	3	22
Jarrod Lee BECKNELL	55	0,	1	2	52
Dustin SWAFFORD	29	0	0	3	26
REP MAGISTRATE District 4 Vote For 1					
	TOTAL	Mail-in	Walk-in	Early Voting	Election Dav
Jamie J. JACKSON	26	0	0	11	25
Darrell D. JONES	12	.0	0	0	12
Robert J. NAPIER	0	0	0	0	0
Larry D. JACKSON	38	0	0	5	33
Chris SMITH	36	0	1	2	33
Ronald Henry GIBSON	1	0	0	0	1
Stephen Brian GRAY	0	0	0	0	0
REP CONSTABLE District 4 Vote For 1					
laka L QIDOON	TOTAL	Mail-in	Walk-in	Early Voting	Election Day
John L. GIBSON	11	0	0	1	10
Elvis SMITH	18	0	0	2	16
Eugene JACKSON	25	0	0	2	23
Denver "Gabe" NAPIER	52	0	1	3	48

# **D102 Flat Creek**

# DEM UNITED STATES SENATOR

	TOTAL	Mail-in	Walk-in	Early Voting	Election Day
Joshua Welsey BLANTON SR	2	0	0	0	2
Charles BOOKER	7	0	0	0	7
Ruth GAO	0	0	0	0	0
John MERRILL	0	0	0	0	0

# **D103 Goose Rock**

Statistics	TOTAL	Mail-in	Walk-in	Early Voting	Election Day
Registered Voters - Total	1,065				
Registered Voters - Republican Party	932				
Registered Voters - Democratic Party	110				
Ballots Cast - Total	325	0	3	25	297
Ballots Cast - Republican Party	311	0	3	24	284
Ballots Cast - Democratic Party	14	0	0	1	13
Voter Turnout - Total	30.52%				
Voter Turnout - Republican Party	33.37%				
Voter Turnout - Democratic Party	12.73%				

### **REP UNITED STATES SENATOR**

Vote For 1

	TOTAL	Mail-in	Walk-in	Early Voting	Election Day
John SCHIESS	13	0	0	0	13
Tami L. STAINFIELD	7	0	0	1	6
Arnold BLANKENSHIP	8	0	0	1	7
Valerie "Dr Val" FREDRICK	9	0	0	0	9
Paul V. HAMILTON	11	0	0	2	9
Rand PAUL	222	0	3	17	202

## **REP UNITED STATES REPRESENTATIVE IN CONGRESS**

Vote For 1

	TOTAL	Mail-in	Walk-in	Early Voting	Election Day
Harold "Hal" ROGERS	226	0	2	20	204
Jeannette ANDREWS	15	0	1	1	13
Brandon Russell MONHOLLEN	10	0	0	0	10
Gerardo SERRANO	30	0	0	2	28
Rich VAN DAM	1	0	0	0	1

## **REP COUNTY JUDGE / EXECUTIVE**

Vote For 1

	TOTAL	Mail-in	Walk-in	Early Voting	Election Day
Tommy HARMON	135	0	2	10	123
Joe L. ASHER	31	0	0	1	30
Johnny JOHNSON	60	0	0	10	50
Kevin JOHNSON	77	0	1	3	73

### **REP COUNTY ATTORNEY**

VOLETOLI					
	TOTAL	Mail-in	Walk-in	Early Voting	Election Day
Jenna CORUM	129	0	0	11	118
Joseph C. "Joe" WHITE	173	0	3	13	157

# **D103 Goose Rock**

REP COUNTY CLERK Vote For 1					
	TOTAL	Mail-in	Walk-in	Early Voting	Election Day
Freddy W. THOMPSON	77	0	0	6	71
Beverly G. CRAFT	220	<u> </u>	3	18	199
REP SHERIFF Vote For 1					
	TOTAL	Mail-in	Walk-in	Early Voting	Election Day
Patrick ROBINSON	236	0	2	21	213
Randall DODSON	9	0	1	0	8
Clarence SIZEMORE	43	0	0	3	40
Hiram MARCUM JR	8	0	0	0	8
REP JAILER Vote For 1					
	TOTAL	Mail-in	Walk-in	Early Voting	Election Day
Linda SMALLWOOD	174	0	1	9	164
Chris FULTZ	60	0	2	6	52
Mark JACKSON	72	0	0	9	63
REP CORONER Vote For 1					
	TOTAL	Mail-in	Walk-in	Early Voting	Election Day
Billy Aaron SMITH	67	0	2	5	60
Jarrod Lee BECKNELL	164	0	1	11	152
Dustin SWAFFORD	58	0	0	6	52
REP MAGISTRATE District 4 Vote For 1					
	TOTAL	Mail-in	Walk-in	Early Voting	Election Day
Jamie J. JACKSON	75	0	0	2	73
Darrell D. JONES	60	0	2	2	56
Robert J. NAPIER	7	0	0	2	5
Larry D. JACKSON	56	0	0	5	51
Chris SMITH	90	0	1	10	79
Ronald Henry GIBSON	13	0	0	3	10
Stephen Brian GRAY	1	0	0	0	1
REP CONSTABLE District 4 Vote For 1					
	TOTAL	Mail-in	Walk-in	Early Voting	Election Day
John L. GIBSON	35	0	1	6	28
Elvis SMITH	156	D	2	13	141
Eugene JACKSON	38	0	0	0	38
Denver "Gabe" NAPIER	64	0	0	3	61

# **D103 Goose Rock**

# **DEM UNITED STATES SENATOR**

	TOTAL	Mail-in	Walk-in	Early	Election
				Voting	Day
Joshua Welsey BLANTON SR	3	0	0	0	3
Charles BOOKER	8	0	0	1	7
Ruth GAO	0	0	0	0	0
John MERRILL	3	0	0	0	3

**D104 Bright Shade** 

<u> </u>					
Statistics	TOTAL	Mail-in	Walk-in	Early Voting	Election Day
Registered Voters - Total	870				
Registered Voters - Republican Party	760				
Registered Voters - Democratic Party	89				
Ballots Cast - Total	321	0	0	24	297
Ballots Cast - Republican Party	310	0	0	24	286
Ballots Cast - Democratic Party	11	0	0	0	11
Voter Turnout - Total	36.90%				and the second second second second
Voter Turnout - Republican Party	40.79%				
Voter Turnout - Democratic Party	12.36%				
				_	

# **REP UNITED STATES SENATOR**

Vote For 1

	TOTAL	Mail-in	Walk-in	Early Voting	Election Day
John SCHIESS	8	0	0	0	8
Tami L. STAINFIELD	3	0	0	0	3
Arnold BLANKENSHIP	11	0	0	0	11
Valerie "Dr Val" FREDRICK	11	0	0	0	11
Paul V. HAMILTON	13	0	0	0	13
Rand PAUL	233	0	0	19	214

# **REP UNITED STATES REPRESENTATIVE IN CONGRESS**

Vote For 1

	TOTAL	Mail-in	Walk-in	Early Voting	Election Day
Harold "Hal" ROGERS	233	0	0	17	216
Jeannette ANDREWS	22	0	0	1	21
Brandon Russell MONHOLLEN	7	0	0	2	5
Gerardo SERRANO	21	0	0	0	21
Rich VAN DAM	6	0	0	0	6

## **REP COUNTY JUDGE / EXECUTIVE**

Vote For 1

vote / or /	TOTAL	Mail-in	Walk-in	Early Voting	Election Day
Tommy HARMON	138	0	0	15	123
Joe L. ASHER	30	0	0	1	29
Johnny JOHNSON	36	0	0	1	35
Kevin JOHNSON	102	0	0	7	95

### **REP COUNTY ATTORNEY**

vote For 1	TOTAL	Mail-in	Walk-in	Early Voting	Election Day
Jenna CORUM	137	0	0	16	121
Joseph C. "Joe" WHITE	167	0	0	8	159

# **D104 Bright Shade**

D 104 bright Shade				ř	
REP COUNTY CLERK Vote For 1					
	TOTAL	Mail-in	Walk-in	Early Voting	Election Day
Freddy W. THOMPSON	60	0	0	3	57
Beverly G. CRAFT	238	0	0	20	218
REP SHERIFF Vote For 1					
	TOTAL	Mail-in	Walk-in	Early Voting	Election Day
Patrick ROBINSON	247	0	0	19	228
Randall DODSON	11	0	0	0	11
Clarence SIZEMORE	36	0	0	4	32
Hiram MARCUM JR	5	0	0	0	5
REP JAILER Vote For 1	TOTAL	Mail-in	Walk-in	Early	Election
			_	Voting	Day
Linda SMALLWOOD	154	0	0	11	143
Chris FULTZ	55	0	0	4	51
Mark JACKSON	97	0	0	9	88
REP CORONER Vote For 1	TOTAL	Mail-in	Walk-in	Early	Election
Billy Aaron SMITH	35	0	0	Voting 1	Day 34
Jarrod Lee BECKNELL	177	0	0	16	161
Dustin SWAFFORD	83	0	0	6	77
REP MAGISTRATE District 4 Vote For 1	TOTAL	Mail-in	Walk-in	Early Voting	Election Day
Jamie J. JACKSON	105	0	0	6	99
Darrell D. JONES	52	0	0	2	50
Robert J. NAPIER	1	0	0	0	1
Larry D. JACKSON	60	0	0	8	52
Chris SMITH	86	0	0	8	78
Ronald Henry GIBSON	4	0	0	0	4
Stephen Brian GRAY	2	0	0	0	2
REP CONSTABLE District 4 Vote For 1		_			
	TOTAL	Mail-in	Walk-in	Early Voting	Election Da
John L. GIBSON	34	0	0	2	32
Elvis SMITH	138	0	0	11	127
Eugene JACKSON	75	0	0	5	70
Danier "Cala" NADICO	4.5	0	0	4	41

45

Denver "Gabe" NAPIER

# D104 Bright Shade

# **DEM UNITED STATES SENATOR**

	TOTAL	Mail-in	Walk-in	Early Voting	Election Day
Joshua Welsey BLANTON SR	2	0	0	0	2
Charles BOOKER	7	0	0	0	7
Ruth GAO	0	0	0	0	0
John MERRILL	1	0	0	0	1

# **E101 Horse Creek**

Statistics	TOTAL	Mail-in	Walk-in	Early Voting	Election Day
Registered Voters - Total	542				
Registered Voters - Republican Party	452	an angeworphin to a nacadana anakara anakara		_	
Registered Voters - Democratic Party	74			nde di COST, Para di COST, ne e e e e e e e e e e e e e e e e e e	
Ballots Cast - Total	193	0	4	11	178
Ballots Cast - Republican Party	188	0	4	11	173
Ballots Cast - Democratic Party	5	0	0	0	5
Voter Turnout - Total	35.61%				
Voter Turnout - Republican Party	41.59%				
Voter Turnout - Democratic Party	6.76%				

#### **REP UNITED STATES SENATOR**

Vote For 1

	TOTAL	Mail-in	Walk-in	Early Voting	Election Day
John SCHIESS	12	0	0	1	11
Tami L. STAINFIELD	5	0	2	0	3
Arnold BLANKENSHIP	4	0	0	0	4
Valerie "Dr Val" FREDRICK	8	0	0	2	6
Paul V. HAMILTON	8	0	0	0	8
Rand PAUL	134	0	1	6	127

### **REP UNITED STATES REPRESENTATIVE IN CONGRESS**

Vote For 1

	TOTAL	Mail-in	Walk-in	Early Voting	Election Day
Harold "Hal" ROGERS	140	0	3	4	133
Jeannette ANDREWS	7	0	0	1	6
Brandon Russell MONHOLLEN	10	0	0	1	9
Gerardo SERRANO	13	0	0	2	11
Rich VAN DAM	4	0	0	0	4

### **REP COUNTY JUDGE / EXECUTIVE**

Vote For 1

	TOTAL	Mail-in	Walk-in	Early Voting	Election Day
Tommy HARMON	56	0	2	. 4	50
Joe L. ASHER	21	0	0	1	20
Johnny JOHNSON	44	0	0	3	41
Kevin JOHNSON	59	0	1	3	55

#### **REP COUNTY ATTORNEY**

vote i di i	TOTAL	Mail-in	Walk-in	Early Voting	Election Day
Jenna CORUM	32	0	2	1	29
Joseph C. "Joe" WHITE	152	0	1	10	141

# **E101 Horse Creek**

REP COUNTY CLERK Vote For 1				-	
	TOTAL	Mail-in	Walk-in	Early Voting	Election Day
Freddy W. THOMPSON	87	0	2	1	84
Beverly G. CRAFT	96	0	2	. 8	86
REP SHERIFF Vote For 1					
	TOTAL	Mail-in	Walk-in	Early Voting	Election Day
Patrick ROBINSON	146	0	4	6	136
Randall DODSON	6	0	0	0	6
Clarence SIZEMORE	24	0	0	5	19
Hiram MARCUM JR	7	0	0	0	7
REP JAILER Vote For 1					
	TOTAL	Mail-in	Walk-in	Early Voting	Election Day
Linda SMALLWOOD	78	0	2	4	72
Chris FULTZ	35	0	1	2	32
Mark JACKSON	71	0	0	5	66
REP CORONER Vote For 1	TOTAL	Mail-in	Walk-in	Early	Election
Dilly Agree CMITH	18	0	0	Voting 3	Da <sub>3</sub> 15
Billy Aaron SMITH	89	0	3	2	84
Jarrod Lee BECKNELL Dustin SWAFFORD	89 76	,,,,,,,,,,,,,,,,,,,,,,,,,,,,,,,,,,,,,,		<u>Z</u>	70
REP MAGISTRATE District 5	/0	<u> </u>	, , , , , , , , , , , , , , , , , , ,	<u> </u>	// // // // // // // // // // // // //
Vote For 1	TOTAL	Mail-in	Walk-in	Early Voting	Election Day
Sammy "Bear" GREGORY	48	00	1	1	46
Jimmy FULTZ	46	00	0	4	42
Jerry COMBS	58	0	3	3	52
Rodney MILLER	24	0	0	0	24
Glenn Ray HENSON	11	0	0	3	8
<b>DEM UNITED STATES SENATO</b> Vote For 1	)R				
	TOTAL	Mail-in	Walk-in	Early Voting	Election Da
Joshua Welsey BLANTON SR	0	0	0	0	0
Charles BOOKER	5	0	0	0	5
Ruth GAO	0	0	0	0	0
John MEDDII I	n	n	n	Λ	n

John MERRILL

**E102 Pigeon Roost** 

Statistics	TOTAL	Mail-in	Walk-in	Early Voting	Election Day
Registered Voters - Total	516				
Registered Voters - Republican Party	438		CONTRACTOR OF STREET		
Registered Voters - Democratic Party	58	ACCOMORANCE AND ACCOMORANCE AN	***************************************	***************************************	
Ballots Cast - Total	173	0	0	8	165
Ballots Cast - Republican Party	169	0	0	8	161
Ballots Cast - Democratic Party	4	0	0	0	4
Voter Turnout - Total	33.53%	**************************************	***************************************	*************************	
Voter Turnout - Republican Party	38.58%		en sen re er dredtende ereden men i ressen.		
Voter Turnout - Democratic Party	6.90%		**************************************	***************************************	and the second s

## **REP UNITED STATES SENATOR**

Vote For 1

	TOTAL	Mail-in	Walk-in	Early Voting	Election Day
John SCHIESS	6	0	0	0	6
Tami L. STAINFIELD	3	0	0	0	3
Arnold BLANKENSHIP	3	0	0	1	2
Valerie "Dr Val" FREDRICK	7	0	0	1	6
Paul V. HAMILTON	4	0	0	0	4
Rand PAUL	141	0	0	6	135

### **REP UNITED STATES REPRESENTATIVE IN CONGRESS**

Vote For 1

	TOTAL	Mail-in	Walk-in	Early Voting	Election Day
Harold "Hal" ROGERS	130	0	0	7	123
Jeannette ANDREWS	6	0	0	0	6
Brandon Russell MONHOLLEN	3	0	0	0	3
Gerardo SERRANO	15	0	0	0	15
Rich VAN DAM	4	0	0	1	3

# **REP COUNTY JUDGE / EXECUTIVE**

Vote For 1

	TOTAL	Mail-in	Walk-in	Early Voting	Election Day
Tommy HARMON	63	0	0	0	63
Joe L. ASHER	12	0	0	0	12
Johnny JOHNSON	59	0	0	8	51
Kevin JOHNSON	34	0	0	0	34

### **REP COUNTY ATTORNEY**

	TOTAL	Mail-in	Walk-in	Early Voting	Election Day
Jenna CORUM	22	0	0	0	22
Joseph C. "Joe" WHITE	146	0	0	8	138

# **E102 Pigeon Roost**

ETOET IGCON NOCCE					
REP COUNTY CLERK Vote For 1					
	TOTAL	Mail-in	Walk-in	Early Voting	Election Day
Freddy W. THOMPSON	39	0	0	0	39
Beverly G. CRAFT	129	0	0	8	121
REP SHERIFF Vote For 1					
	TOTAL	Mail-in	Walk-in	Early Voting	Election Day
Patrick ROBINSON	148	0	0	8	140
Randali DODSON	6	0		0	6
Clarence SIZEMORE	10	0	0	0	10
Hiram MARCUM JR	3	0	0	0	3
REP JAILER Vote For 1					
	TOTAL	Mail-in	Walk-in	Early Voting	Election Day
Linda SMALLWOOD	70	0	0	2	68
Chris FULTZ	34	0	0	2	32
Mark JACKSON	65	0	0	4	61
REP CORONER Vote For 1	TOTAL	Mail-in	Walk-in	Early	Election
Billy Aaron SMITH	13	0	0	Voting 0	Day 13
Jarrod Lee BECKNELL	115	0	0	7	108
Dustin SWAFFORD	38	0	0	1	37
REP MAGISTRATE District 5 Vote For 1					
	TOTAL	Mail-in	Walk-in	Early Voting	Election Day
Sammy "Bear" GREGORY	78	0	0	5	73
Jimmy FULTZ	37	0	0	2	35
Jerry COMBS	33	0	0	1	32
Rodney MILLER	14	0	0	0	14
Glenn Ray HENSON	6	0	0	0	6
<b>DEM UNITED STATES SENAT</b> Vote For 1	OR TOTAL	Mail-in	Walk-in	Early	Election
		2	•	Voting	Day

0

4

0

0

0

0

0

0

0

0

0

0

0

0

0

0

4

0

0

Joshua Welsey BLANTON SR

Charles BOOKER

John MERRILL

Ruth GAO

**E103 Portersburg** 

Statistics	TOTAL	Mail-in	Walk-in	Early Voting	Election Day
Registered Voters - Total	916				
Registered Voters - Republican Party	773			***************************************	
Registered Voters - Democratic Party	105				
Ballots Cast - Total	406	0	2	34	370
Ballots Cast - Republican Party	388	0	2	32	354
Ballots Cast - Democratic Party	18	0	0	2	16
Voter Turnout - Total	44.32%				22
Voter Turnout - Republican Party	50.19%				
Voter Turnout - Democratic Party	17.14%		١		

#### **REP UNITED STATES SENATOR**

Vote For 1

	TOTAL	Mail-in	Walk-in	Early Voting	Election Day
John SCHIESS	13	0	0	0	13
Tami L. STAINFIELD	10	0	0	1	9
Arnold BLANKENSHIP	11	0	0	0	11
Valerie "Dr Val" FREDRICK	7	0	0	0	7
Paul V. HAMILTON	16	0	0	2	14
Rand PAUL	302	0	2	27	273

## REP UNITED STATES REPRESENTATIVE IN CONGRESS

Vote For 1

	TOTAL	Mail-in	Walk-in	Early Voting	Election Day
Harold "Hal" ROGERS	296	0	2	23	271
Jeannette ANDREWS	18	0	0	2	16
Brandon Russell MONHOLLEN	10	0	0	2	8
Gerardo SERRANO	36	0	0	2	34
Rich VAN DAM	13	0	0	1	12

# **REP COUNTY JUDGE / EXECUTIVE**

Vote For 1

	TOTAL	Mail-in	Walk-in	Early Voting	Election Day
Tommy HARMON	123	0	0	11	112
Joe L. ASHER	42	0	0	3	39
Johnny JOHNSON	93	0	1	12	80
Kevin JOHNSON	125	0	1	5	119

## **REP COUNTY ATTORNEY**

75.576.7	TOTAL	Mail-in	Walk-in	Early Voting	Election Day
Jenna CORUM	83	0	1	6	76
Joseph C. "Joe" WHITE	301	0	1	26	274

# **E103 Portersburg**

REP COUNTY CLERK					
Voter of 1	TOTAL	Mail-in	Walk-in	Early Voting	Election Day
Freddy W. THOMPSON	73	0	0	8	65
Beverly G. CRAFT	311	0	2	24	285
REP SHERIFF Vote For 1	TOTAL	Mail-in	Walk-in	Early	Election
		_	_	Voting	Day
Patrick ROBINSON	338	0	2	25	311
Randall DODSON	14	0	0	2	12
Clarence SIZEMORE	21	0	0	3	18
Hiram MARCUM JR	8	0	0	2	6
REP JAILER Vote For 1					
	TOTAL	Mail-in	Walk-in	Early Voting	Election Day
Linda SMALLWOOD	166	0	1	18	147
Chris FULTZ	115	0	1	6	108
Mark JACKSON	104	0	0	7	97
REP CORONER Vote For 1					
	TOTAL	Mail-in	Walk-in	Early Voting	Election Day
Billy Aaron SMITH	106	0	1	5	100
Jarrod Lee BECKNELL	183	0	1	19	163
Dustin SWAFFORD	93	0	0	8	85
REP MAGISTRATE District 5 Vote For 1					
	TOTAL	Mail-in	Walk-in	Early Voting	Election Day
Sammy "Bear" GREGORY	72	0	0	4	68
Jimmy FULTZ	62	0		5	57
Jerry COMBS	179	0	2	8	169
Rodney MILLER	32	0	0	7	25
Glenn Ray HENSON	40	0	0	7	33
DEM UNITED STATES SENATO	)R				
	TOTAL	Mail-in	Walk-in	Early Voting	Election Day
Joshua Welsey BLANTON SR	5	0	0	1	4
Charles BOOKER	11	0	0	1	10

0

0

Ruth GAO

John MERRILL

# **E104 Whites Branch**

Statistics	TOTAL	Mail-in	Walk-in	Early	Election
<b>อเสมธนเ</b> ชื่	TOTAL	141411 111	man m	Voting	Day
Registered Voters - Total	258				
Registered Voters - Republican Party	216				
Registered Voters - Democratic Party	37				
Ballots Cast - Total	83	0	0	5	78
Ballots Cast - Republican Party	76	0	0	4	72
Ballots Cast - Democratic Party	7	0	0	1	6
Voter Turnout - Total	32.17%				
Voter Turnout - Republican Party	35.19%				
Voter Turnout - Democratic Party	18.92%	\			

# **REP UNITED STATES SENATOR**

Vote For 1

	TOTAL	Mail-in	Walk-in	Early Voting	Election Day
John SCHIESS	2	0	0	0	2
Tami L. STAINFIELD	2	0	0	0	2
Arnold BLANKENSHIP	3	0	0	0	3
Valerie "Dr Val" FREDRICK	1	0	0	0	1
Paul V. HAMILTON	6	0	0	0	6
Rand PAUL	55	0	0	4	51

# **REP UNITED STATES REPRESENTATIVE IN CONGRESS**

Vote For 1

	TOTAL	Mail-in	Walk-in	Early Voting	Election Day
Harold "Hal" ROGERS	53	0	0	3	50
Jeannette ANDREWS	5	0	0	0	5
Brandon Russell MONHOLLEN	2	0	0	1	1
Gerardo SERRANO	7	0	0	0	7
Rich VAN DAM	2	0	0	0	2

### **REP COUNTY JUDGE / EXECUTIVE**

Vote For 1

	· TOTAL	Mail-in	Walk-in	Early Voting	Election Day
Tommy HARMON	32	0	0	0	32
Joe L. ASHER	8	0	0	0	8
Johnny JOHNSON	14	0	0	2	12
Kevin JOHNSON	18	0	0	2	16

### **REP COUNTY ATTORNEY**

vote roi i	TOTAL	Mail-in	Walk-in	Early Voting	Election Day
Jenna CORUM	15	0	0	0	15
Joseph C. "Joe" WHITE	60	0	0	4	56

# **E104 Whites Branch**

LIOT WINCE DIGNOIT					
REP COUNTY CLERK Vote For 1					
	TOTAL	Mail-in	Walk-in	Early Voting	Election Day
Freddy W. THOMPSON	26	0	0	1	25
Beverly G. CRAFT	48	0	0	3	45
REP SHERIFF					
Vote For 1					en
	TOTAL	Mail-in	Walk-in	Early Voting	Election Day
Patrick ROBINSON	62	0	0	3	59
Randali DODSON	2	0	0	0	2
Clarence SIZEMORE	6	0	0	1	5
Hiram MARCUM JR	1	0	0	0	1
REP JAILER Vote For 1					
vote FOL 1	TOTAL	Mail-in	Walk-in	Early Voting	Election Day
Linda SMALLWOOD	40	0	0	3	37
Chris FULTZ	13	0	0	1	12
Mark JACKSON	21	0	0	0	21
REP CORONER					
Vote For 1	TOTAL	Mail-in	Walk-in	Early Voting	Election Day
Billy Aaron SMITH	15	0	0	0	15 <sup>^</sup>
Jarrod Lee BECKNELL	40	0	0	3	37
Dustin SWAFFORD	16	0	0	1	15
REP MAGISTRATE District 5 Vote For 1					
	TOTAL	Mail-in	Walk-in	Early Voting	Election Day
Sammy "Bear" GREGORY	5	0	0	0	5
Jimmy FULTZ	4	0	0	0	4
Jerry COMBS	59	0	0	4	55
Rodney MILLER	5	0	0	0	5
Glenn Ray HENSON	3	0	0	0	3
DEM UNITED STATES SENATO	)R				
	TOTAL	Mail-in	Walk-in	Early Voting	Election Day
Joshua Welsey BLANTON SR	1	0	0	1	0
Charles BOOKER	5	0		0	5
Ruth GAO	0	0	0	0	0
John MEDDILL	1	n	n	Λ	7

John MERRILL

F101 Fogertown

Statistics	TOTAL	Mail-in	Walk-in	Early Voting	Election Day
Registered Voters - Total	763			_	_
Registered Voters - Republican Party	657				
Registered Voters - Democratic Party	79				
Ballots Cast - Total	302	0	2	25	275
Ballots Cast - Republican Party	288	0	1	25	262
Ballots Cast - Democratic Party	14	0	1	0	13
Voter Turnout - Total	39.58%				
Voter Turnout - Republican Party	43.84%				
Voter Turnout - Democratic Party	17.72%				

### **REP UNITED STATES SENATOR**

Vote For 1

	TOTAL	Mail-in	Walk-in	Early Voting	Election Day
John SCHIESS	16	0	0	2	14
Tami L. STAINFIELD	8	0	0	0	8
Arnold BLANKENSHIP	5	0	0	0	5
Valerie "Dr Val" FREDRICK	5	0	0	1	4
Paul V. HAMILTON	9	0	0	0	9
Rand PAUL	228	0	1	22	205

# **REP UNITED STATES REPRESENTATIVE IN CONGRESS**

Vote For 1

	TOTAL	Mail-in	Walk-in	Early Voting	Election Day
Harold "Hal" ROGERS	225	0	1	22	202
Jeannette ANDREWS	9	0	0	0	9
Brandon Russell MONHOLLEN	9	00	0	0	9
Gerardo SERRANO	31	0	0	2	29
Rich VAN DAM	5	0	0	0	5

### **REP COUNTY JUDGE / EXECUTIVE**

Vote For 1

	TOTAL	Mail-in	Walk-in	Early Voting	Election Day
Tommy HARMON	105	0	0	10	95
Joe L. ASHER	26	0	0	3	23
Johnny JOHNSON	92	0	0	6	86
Kevin JOHNSON	65	0	1	6	58

### **REP COUNTY ATTORNEY**

75.6 7 51 7	TOTAL	Mail-in	Walk-in	Early Voting	Election Day
Jenna CORUM	83	0	0	5	78
Insenh C. " Ine" WHITE	202	n	1	20	181

# F101 Fogertown

REP COUNTY CLERK Vote For 1					
	TOTAL	Mail-in	Walk-in	Early	Election
Freddy W. THOMPSON	41	0	0	Voting 1	Day 40
Beverly G. CRAFT	245	0	1	24	220
REP SHERIFF					
Vote For 1	TOTAL	Mail-in	Walk-in	Early Voting	Election Day
Patrick ROBINSON	266	0	1	25	
Randall DODSON	5	0	0	0	5
Clarence SIZEMORE	8	0	0	0	8
Hiram MARCUM JR	6 '	0	0	0	6
REP JAILER Vote For 1					
	TOTAL	Mail-in	Walk-in	Early Voting	Election Day
Linda SMALLWOOD	157	0	1	17	139
Chris FULTZ	65	0	0	3	62
Mark JACKSON	63	0	0	4	59
REP CORONER Vote For 1					
	TOTAL	Mail-in	Walk-in	Early Voting	Election Day
Billy Aaron SMITH	78	0	0	9	69
Jarrod Lee BECKNELL	137	0	1	14	122
Dustin SWAFFORD	59	0	0	2	57
REP MAGISTRATE District 6 Vote For 1					
	TOTAL	Mail-in	Walk-in	Early Voting	Election Day
William "Bill" WARREN	140	0	0	14	126
Russell Pearl DEATON	109	0	1	9	99
Johnny BRAY	32	0	0	2	30
REP CONSTABLE District 6 Vote For 1					
	TOTAL	Mail-in	Walk-in	Early Voting	Election Day
Richard Brian HUBBARD	202	0	0	14	188
Paul COLLINS	67	0	1	10	56