



2011 General Election November 8, 2011

Table of Contents

Overview of Kentucky Election Night Reporting	3
How do I access Election Night Reporting?	3
When and how often will the results be updated?	3
How do I navigate Election Night Reporting?	3
Home page	4
Synopsis area	5
Summary tab	
Search Races	
Detailed county information within the Race Detail Map on the Summary tab	8
Counties Reporting tab	10
Voter Turnout tab	11
Reports tab	13
County Results	14
Mobile Viewers	
Additional Information	18

Overview of Kentucky Election Night Reporting

Kentucky State Board of Elections uses an online tool called Election Night Reporting (ENR) to display results from elections on a Web site. The Web interface provides visitors with a graphical view of in-depth state and county results. Visitors are presented with a breakdown of votes received for a choice by race. Maps illustrate the counties or precincts reporting, voter turnout, and results by county or precinct. A reporting area provides downloadable reports and custom filtering of results.

How do I access Election Night Reporting?

Election Night Reporting can be accessed by visiting the Kentucky State Board of Elections' Web site at http://elect.ky.gov and clicking on **2011 General Election Results**.

When and how often will the results be updated?

Once the precinct polling locations have closed, the results are reported to the county. The state aggregates results and then begins reporting results to the public via the ENR tool. Updates occur throughout the night until all counties have reported final election night results.

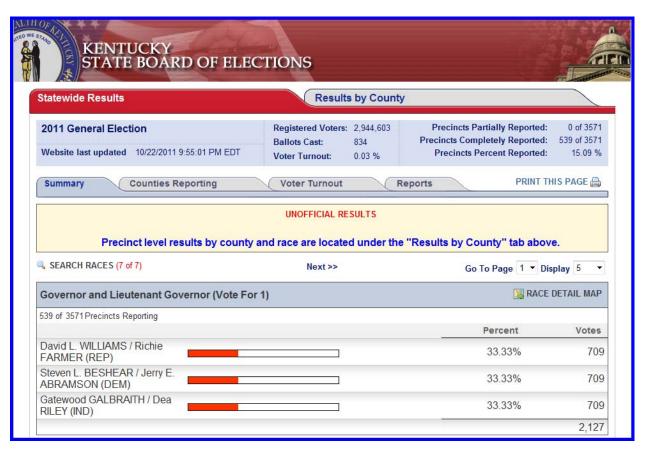
How do I navigate Election Night Reporting?

The following pages will guide you through how to navigate the ENR tool. We will review the following areas:

- Home Page
- Synopsis Area
- Summary Tab
- Counties Reporting Tab
- Voter Turnout Tab
- Reports Tab
- Viewing County Results

Home page

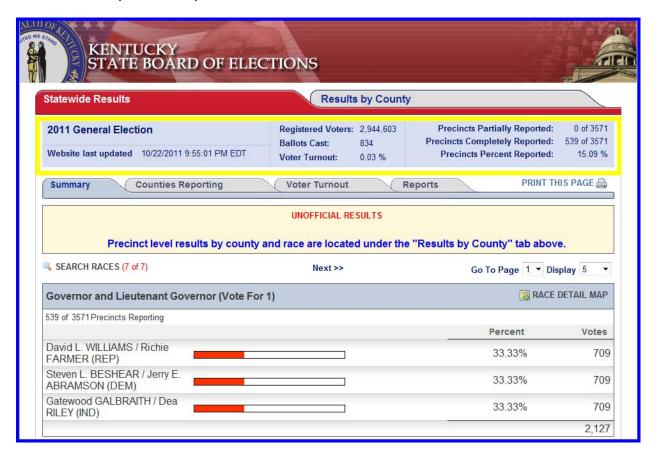
When you initially access ENR, you will see a page that resembles the following. This is the ENR home page. From the ENR home page, you can access state and county results. This guide shows you how to navigate the state results, but navigating the county results is similar. The notable difference is that state results are reported by county and the county results are reported by precinct or a summary of the countywide results.



Synopsis area

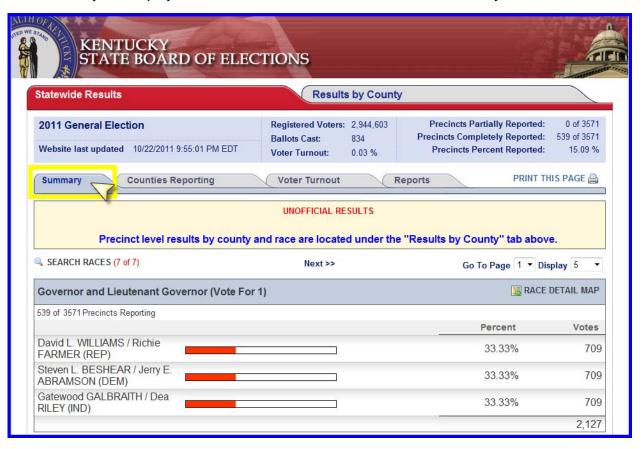
The synopsis area will always appear toward the top of the page regardless of the tab you click. Within the synopsis area, you can find important information, such as:

- A time stamp that shows when the Web site was last updated with results
- Number of registered voters for the state (specific to the current election)
- Number of ballots cast for the state (specific to the current election)
- Voter turnout percentages—based on the ratio of registered voters to ballots cast
- Number of precincts partially reported
- Number of precincts completely reported
- Percent of precincts reported



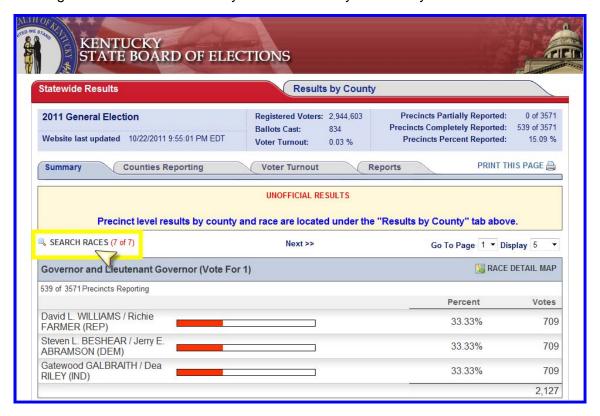
Summary tab

The Summary tab displays the number of votes a candidate has received by race.



Search Races

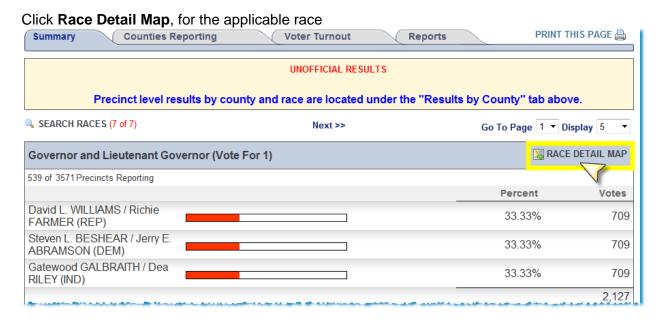
Clicking Search Races will allow you to customize your view by race.



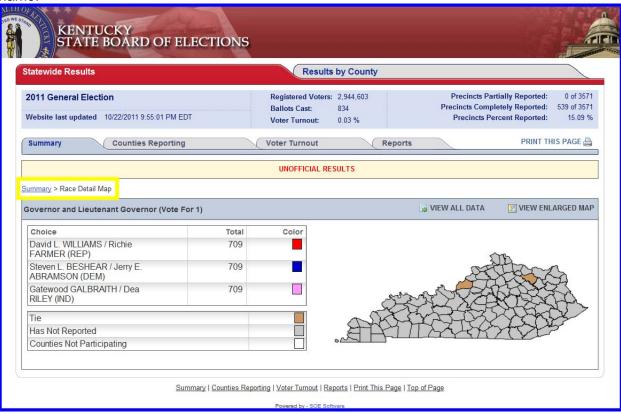
Checkmark the races in which you are interested and click Submit.



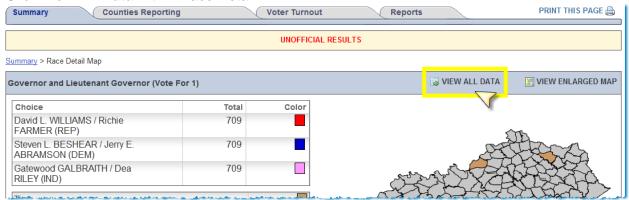
Detailed county information within the Race Detail Map on the Summary tab



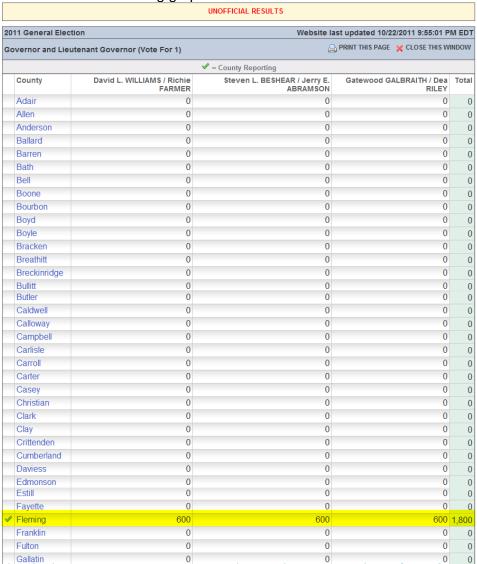
The Race Detail Map option graphically displays which candidate is leading in each county, as shown in the following graphic. Pointing to a county on the state map with your mouse displays the county name.



Click View All Data within Race Detail

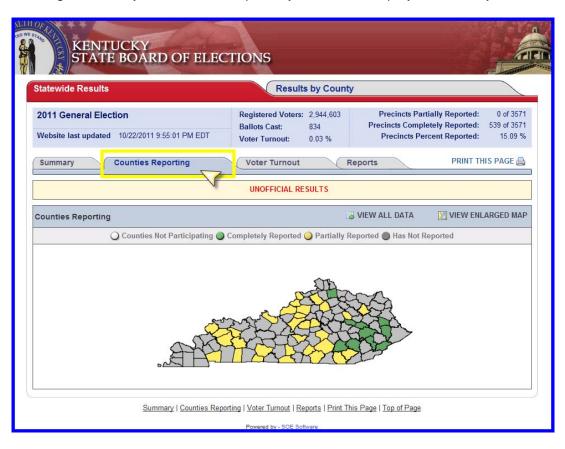


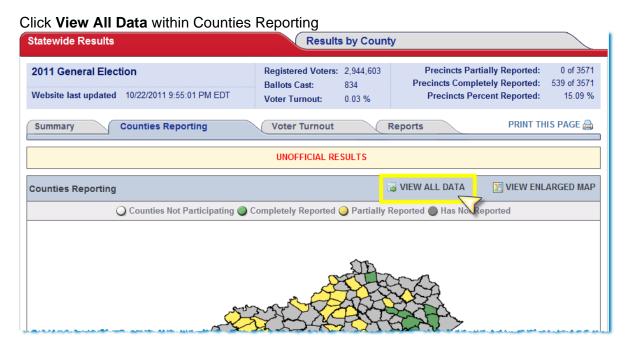
The Race Detail Map, **View All Data** option displays the candidate vote count break down by county, as shown in the following graphic.



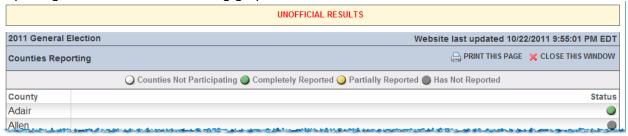
Counties Reporting tab

The **Counties Reporting** tab displays a state map where you can view the status of counties reporting. When a county begins to report Election Day votes, the map will be shaded yellow, indicating that the county has begun to report results. When all Election Day votes have been reported for a county, the map will be shaded green to indicate the county is completely reporting. Pointing to a county on the state map with your mouse displays the county name.



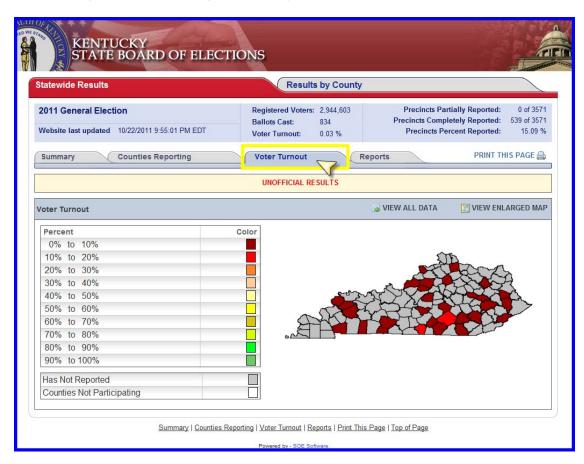


The Counties Reporting, **View All Data** option displays a tabular view of the status for counties reporting, as shown in the following graphic.

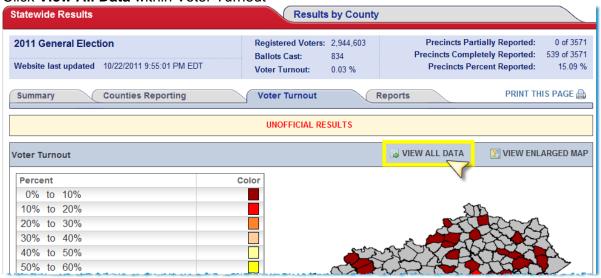


Voter Turnout tab

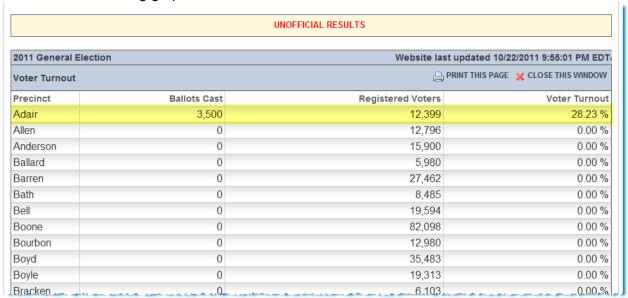
The **Voter Turnout** tab shows a graphical display of how many registered voters cast a ballot per county. The legend on the left side of the page explains what each color represents. This page provides a quick look at which counties had the highest election participation. Pointing to a county on the state map with your mouse displays the county name.



Click View All Data within Voter Turnout



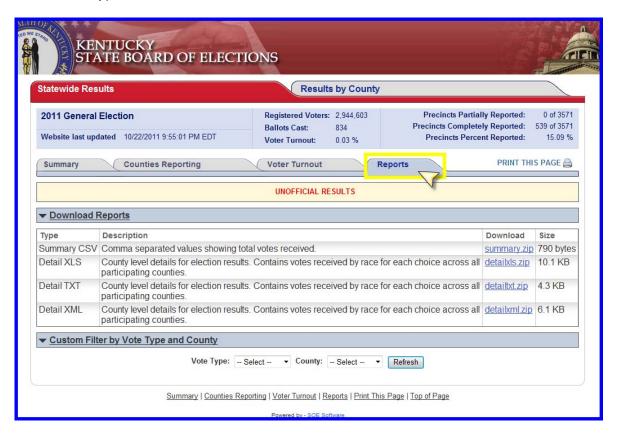
The Voter Turnout, **View All Data** option displays a tabular view of voter turnout by County, as shown in the following graphic.



Reports tab

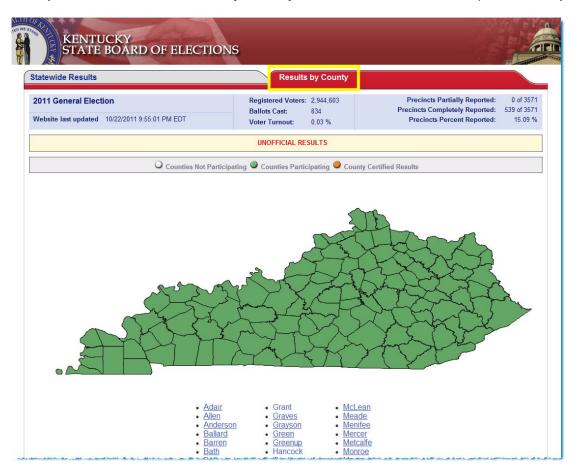
On the **Reports** tab, the following options for viewing reports and filtering results by County are available.

- Download Reports. View downloadable reports that capture data for the latest set of results.
- Custom Filter by Vote Type and County. Use a custom filter to view results by county and vote type.

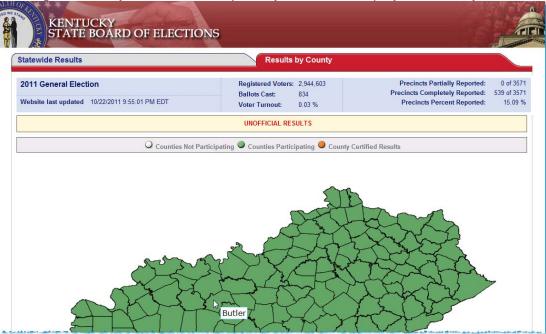


County Results

As noted, viewing the results of a specific county is very similar to viewing the state results. To view county results, click the **Results by County** tab. An interactive state map of Kentucky is displayed.



Pointing to a county on the state map with your mouse displays the county name.



Select the county you want to view by clicking the county on the map or selecting it from the list below the map. The county results page will open in a new browser window.

The synopsis area applicable to the County selected is displayed. Counties have two options for displaying their results:

- 1) A County can provide precinct-level data for statewide and county races; or
- 2) A County may only capture summary level race results for statewide races.

The following table separates counties by how they are displaying results. Current as of October 22, 2011

Counties displaying precinct-level results	Counties displaying summary level results
ADAIR	BELL
ALLEN	CASEY
ANDERSON	CUMBERLAND
BALLARD	LEWIS
BARREN	NICHOLAS
BATH	OWSLEY
BOONE	ROBERTSON
BOURBON	
BOYD	
BOYLE	
BRACKEN	
BREATHITT	
BRECKINRIDGE	
BULLITT	
BUTLER	
CALDWELL	
CALLOWAY	
CAMPBELL	
CARLISLE	
CARROLL	
CARTER	
CHRISTIAN	
CLARK	
CLAY	

Counties displaying precinct-level results	Counties displaying summary level results
CLINTON	
CRITTENDEN	
DAVIESS	
EDMONSON	
ELLIOT	
ESTILL	
FAYETTE	
FLEMING	
FLOYD	1
FRANKLIN	1
FULTON	
GALLATIN	_
GARRARD	
GRANT	-
GRAVES	-
GRAYSON	-
GREEN	4
GREENUP	
HANCOCK	
HARDIN	
HARLAN	
HARRISON	
HART	
	_
HENDERSON	_
HENRY	_
HICKMAN	
HOPKINS	_
JACKSON	
JEFFERSON	
JESSAMINE	_
JOHNSON	
KENTON	
KNOTT	
KNOX	
LARUE	
LAUREL	
LAWRENCE	
LEE	
LESLIE	
LETCHER	
LINCOLN	
LIVINGSTON	
LOGAN	
LYON	
MADISON	
MAGOFFIN	
MARION	
MARSHALL	
MARTIN	
MASON	
MCCRACKEN	
MCCREARY	
MCLEAN	
MEADE	
MENIFEE	
MERCER	
METCALFE	
MONROE	
MONTGOMERY	
MORGAN	
MUHLENBERG	
WORLENDERG	

Counties displaying precinct-level results	Counties displaying summary level results
NELSON	
OHIO	
OLDHAM	
OWEN	
PENDLETON	
PERRY	
PIKE	
POWELL	
PULASKI	
ROCKCASTLE	
ROWAN	
RUSSELL	
SCOTT	
SHELBY	
SIMPSON	
SPENCER	
TAYLOR	
TODD	
TRIGG	
TRIMBLE	
UNION	
WARREN	
WASHINGTON	
WAYNE	
WEBSTER	
WHITLEY	
WOLFE	
WOODFORD	

Mobile Viewers

Those accessing Kentucky State Board of Elections' Web Site at http://elect.ky.gov via a mobile device will be directed to a mobile Web Site. Mobile visitors have the option to view the full Kentucky State Board of Elections' Web Site, view election results or find contact information.



Additional Information

Please contact the Kentucky State Board of Elections at 502-573-7100 or email questions to sbe.webmaster@ky.gov or visit http://elect.ky.gov for additional information on Election Night Reporting.

Media organizations should contact Chris Kellogg of the Kentucky Secretary of State's Office at 502-782-7407 or email questions to Chris.kellogg@ky.gov for additional information on Election Night Reporting.